

### **Product Technical File**

Something Different Wholesale Ltd, Upper Fforest Way, Enterprise Park, Swansea, SA6 8PJ

EU RP: Something Different Wholesale Ltd, Utrechtseweg 341, 3818 EL Amersfoort, Netherlands

### **Product Code**

BF\_34646

Display of 6 Tubes of Goloka Nature's Nest Backflow Incense Cones

Barcode: 8906051434646





### **Product Description**

These Goloka incense backflow cones come in a handy resealable tin. There are 24 cones in each tin with a burning time ofapprox 20 minutes per cone. These Nature's Nest scented incense cones can be used along with a backflow burner to createimpressive smoke flow displays. Goloka have been creating quality incense for over 16 years and part of their proceeds aregiven to charitable causes that help to provide meals for underpriviledged children and providing vocational training andscholarships. Please note that it is normal for backflow cones to take up to 10 minutes to create a smoking/mist effect whenused with a backflow burner. After burning backflow cones it is normal for a light oily residue to appear on the oil burner, for this reason we recommend protecting any furniture it is placed upon suitably. The residue can be easily wiped off theburner with a damp cloth. Please exercise caution when burning incense.

The product is manufactured in India

**Product Dimensions:** 

H: 9cm x W: 7cm x D: 7cm

**Product Weight:** 

128g

**Product Materials:** 

Incense

**Packaging Materials:** 

Tin

**Packaging Dimensions:** 

H: 21cm x W: 9.5cm x D: 14cm

**Packaging Information:** 

Tin

**Packed Weight:** 

775g



### **Declaration of Conformity**

Something Different Wholesale Ltd, Upper Fforest Way, Enterprise Park, Swansea, SA6 8PJ

Contact Person- Anthony David

**Email** – customercare@somethingdifferentwholesale.co.uk

**Phone Number** - 01792 940288



**Product Name:** Display of 6 Tubes of Goloka Nature's Nest Backflow

**Incense Cones** 

Model: Incense

Product Code: BF\_34646

We at Something Different Wholesale LTD recognise that the product mentioned in this document conforms to UK standards and regulations. This product upholds the UK specifications attached to it.

Authorising Name: Anthony David

Company Name: Something Different Wholesale LTD

**Authorising Signature:** 

Date: 22.11.2024

Review Date:22.10.2025



### **EU Declaration of Conformity**

Name-Something Different Wholesale Ltd

Address - Something Different Wholesale Ltd, Utrechtseweg 341, 3818 EL Amersfoort, Netherlands

Contact person- Anthony David

**Email** – EU@somethingdifferentwholesale.co.uk

Phone Number - +441792 940288



Product Name: Display of 6 Tubes of Goloka Nature's Nest Backflow In-

cense Cones

**Model:** Incense **Product Code:** BF\_34646

We at Something Different Wholesale LTD recognise that the product mentioned in this document conforms to EU standards and regulations. This product upholds the EU specifications attached to it.

Authorising Name: Anthony David

Company Name: Something Different Wholesale LTD

**Authorising Signature:** 

Date: 22.11.2024

Review Date: 22.10.2025



### **Product Label**

# Incense warning - Stick

## CAUTION

- •Never leave burning incense unattended.
- •Keep out of the reach of children and pets.
- •Always place incense on a suitable surface away from flammable objects.
- •Remove all packaging before use.
- •Please take care when moving or touching an incense holder. Leave sufficient time for the product to cool down.
- •Burn incense in a ventilated area.
- •Ensure that all ashes fall onto a heatproof and fireproof surface.



WARNING: May cause irritation if in direct contact with eyes.

### **DIRECTIONS FOR USE**

Place the incense stick into an incense ash catcher, ensuring it stands securely. Ignite the coated end of the incense stick by lighting the tip until it catches fire. Allow the tip to glow for a moment, then gently blow out the flame. Enjoy the fragrant aroma as the incense stick releases its scent into

# Incense warning - Cone

## CAUTION

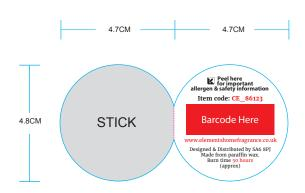
- •Never leave burning incense unattended.
- •Keep out of the reach of children and pets.
- •Always place incense on a suitable surface away from flammable objects.
- •Remove all packaging before use.
- •Please take care when moving or touching an incense holder. Leave sufficient time for the product to cool down.
- •Burn incense in a ventilated area.
- •Ensure that all ashes fall onto a heatproof and fireproof surface.



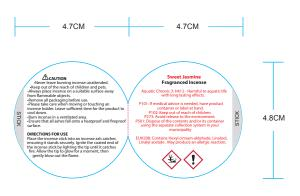
WARNING: May cause irritation if in direct contact with eyes.

### **DIRECTIONS FOR USE**

Place the incense cone into an incense holder, ensuring it stands securely. Ignite the top end of the incense cone by lighting the tip until it catches fire. Allow the tip to glow for a moment, then gently blow out the flame. Enjoy the fragrant aroma as the incense cone releases its scent into the air.







# **BACK**

# Change all information highlighted in RED

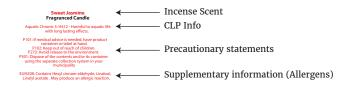
2 pictograms below. If the product is not classified as hazardous according to GB CLP Regulation. Please remove pictograms below accordingly.



Include if there is CLP Info. Harmful to aquatic life with long lasting effects.



Include if there is a precautionary statement/Supplementary information (Allergens),





### **Directions for Use**

This product is designed for decorative purposes to create pleasing visual aesthetics for the customer as an addition to their space. Whilst this product is compliant within GPSR regulations, it is imperative that the product is used appropriately, to ensure customer safety.

This product is for decorative purposes and is not a toy. This item should be kept out of reach from children and pets as products may contain small parts. This information is readily available on the product packaging.

Hazard	Who might be harmed	Existing measure to control risk	Risk level
Allergies	General Public	Testing in accordance with; REACH regulation (EC 1907/2006), Food Contact Materials: Regulation EC 1935/2004, the Directive 84/500/EC, amendment Directive 2005/31/EC	Low
Choking	Children	Not a toy, Keep out of the reach of children	Low